Overview: Maths: direction

English : Pippety Skycap Phonics : oi/oy + handwriting

Topic : Kenya

Maths	Monday	This week we will be thinking about position and direction . Today practise moving in different directions focussing on forwards , backwards left and right . Ask one of your family to give you some directions to follow. This could be done inside or outside. Have fun!		
		Put your left hand in the air! The hand that makes an 'L' shape is your left hand. Image: Comparison of the property of the		
		For example: walk 6 paces forwards, jump 4 paces backwards, walk 5 paces to the left and 7 paces to the right. You could make one up for someone in your family. Complete the pirate challenges below using the words up, down, left and right.		
		Additional challenge:Create a maze and write a set of instructions to move through it.		



Overview: Maths: direction

English : Pippety Skycap

Phonics : oi/oy + handwriting

Topic : Kenya

	Tuesday	Today let's get active. Use position and direction words in your work out. See cards below. Additional challenge: create a work out for someone in your family and write down a set of instructions.	
	Wednesday	Try some challenges: see cards below	
	Thursday	Have a go at these <u>https://www.j2e.com/j2code/</u> (years 1 and 2) or if you prefer program your own toy if you have one.	
	Friday	Challenge day! Continue J2 code (as above) or programing your own toy.	
English	Monday	You will have seen lots of rainbow pictures in windows. Maybe you have done one yourself.	
**Please		Read Pippety's letter on page 19. Now have a go at making your own rainbow, inside or outside.	
also		Keep your rainbow for Tuesday.	
encourage your child to	Tuesday	Look at your rainbow from Tuesday.	
read daily		Today you are going to use your rainbow to make a list of all the things you found. You may like to use the sheet on page 20.	
	Wednesday	Today read the poem on page 26. Read it again and think about it.	
		If you had wings what would you like to see, taste etc.?	
		Use the sheet on page 27 to write down your ideas.	
	Thursday	Oh dear Pippety's wings have got wet. Help her to find a new way to fly. You might have your own ideas or	
		you could follow the instructions to make a paper aeroplane - see page 28.	
	Friday	Today you could reflect on the story and fill in page 30, do some of the other activities which we missed	
		out e.g. making play dough or read your own choice of book. Maybe it is one you have or an e book or	
		possibly an audio book.	
		Don't forget more books can be found on <u>https://www.booktrust.org.uk/books-and-reading/have-some-</u>	

Overview: Maths: direction

English : Pippety Skycap

Phonics : oi/oy + handwriting

Topic : Kenya

	ріс. Кенуа	
		<u>fun/storybooks-and-games/</u> You may like to link it to our African topic by reading some African stories e.g. Handa's Surprise, Handa's Hen, Panya's Pancakes
Phonics and handwriting	Monday	Recap oi sound. Read these words: soil foil coin spoil Where is the oi sound in each word? Yes, it's in the middle. If you spell a word which has oi/oy sound in it and it is in the middle of a word it is usually oi. Look out for oi sounds in the story below. Colour or put a ring around each word containing oi
	Tuesday	The 'oi' sound can also be also made by using the digraph oy . Read these words: boy toy ahoy joy Where is the oy sound in each word? Yes, it's at the end. If you spell a word which has oi/oy sound in it and it is at the end of a word it is usually oy. Look out for oy sounds in the letter below. Colour or put a ring around each word containing oy .
	Wednesday	Handwriting practice: recap how to write zig zag letters V W X Z Watch <u>https://www.bbc.co.uk/bitesize/topics/zgjj6sg/articles/zydty4j</u> Now practice- don't forget to keep the strokes straight. Write them yourself or use the sheet from last week.
	Thursday	Handwriting practice: recap how to write curly caterpillar letters a C d g O q f S e Watch <u>https://www.bbc.co.uk/bitesize/topics/zgjj6sg/articles/zwnh4qt</u> Now practice- don't forget the flicks at the end of the letters and think about where they sit on the line.
	Friday	Spelling practice - (see spelling box below)

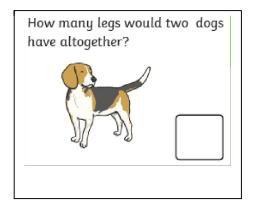
4

E	Naths : directio	Skycap			
	Phonics : oi/oy + handwriting Topic : Kenya				
Topic/ Science	Topic 1	Last week we looked at the continent of Africa and we thought about what we knew already and what we wanted to find out. For the next few weeks we are going to look in more detail at KENYA, a country in Africa. Firstly can you find it on the map of Africa? See below. Now look carefully at a map of Kenya. You may have an atlas, find one online or use the map below. Have a go at some of the challenge cards (see below).			
	Topic 2	Look at the fact cards below. You may need an adult's help to read them. Discuss what you have found out. What is the most interesting thing you have read? What was the most surprising? What animals live in Kenya? Additional challenge: write out some fact cards. They could be the same information or some different facts you have found out yourselves.			
PE	Activity 1	Joe Wicks workouthttps://www.youtube.com/channel/UCAxW1XT0iEJo0TY1Rfn6rYQ			
	Activity 2	Cosmic Kids Yoga <u>https://www.youtube.com/user/CosmicKidsYoga</u>			
	Activity 3	Real PE see below			
Art/Crafts	Activity 1	Find a picture of the Kenyan flag. If not use the flag below. Now look carefully at the colours to make your own using the template below. Additional challenge: Can you find out what each part of the flag means?			
	Activity 2	Create some artwork outside. Choose some leaves, stones, twigs and flowers (check with a grown up first) and make your own picture or pattern. If you are stuck look at the artist Andy Goldsworthy			

Weekly spellings

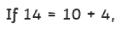
Recap spelling from Autumn term 2				
of has	was his			
you	no			
go	SO			
by	my			

Additional maths challenges:



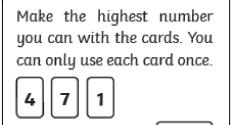



REAL P.E. The website address is: <u>home.jasmineactive.com</u> Parent email: <u>parent@lyngcofepr-1.com</u> Password: lyngcofepr

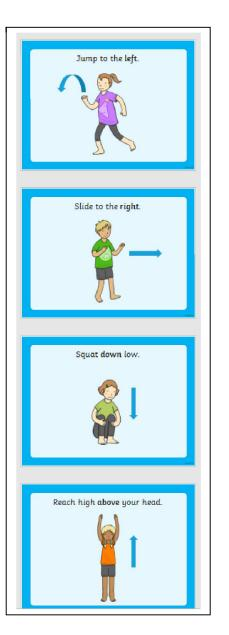


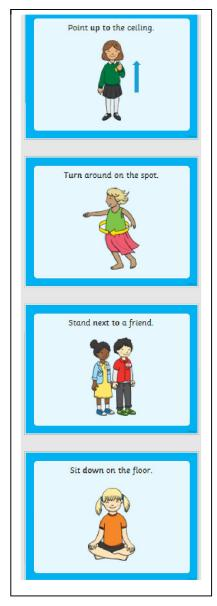
then 17 =



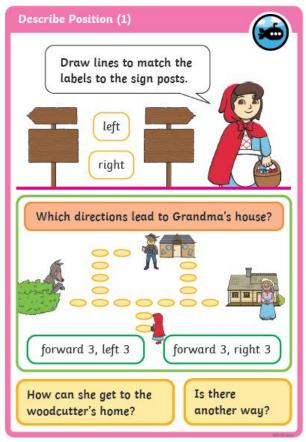




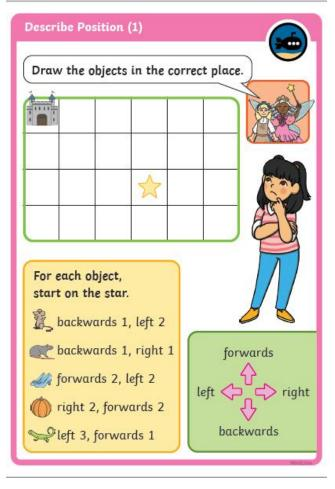




Topic : Kenya

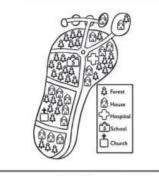







Long ago, a boat with a pointy mast set sail.

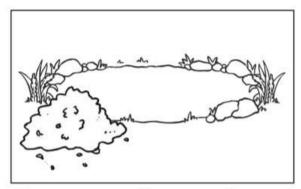
The Coin in the Soil




The men on the boat were looking for a land called Poin. They had heard that there was gold there.



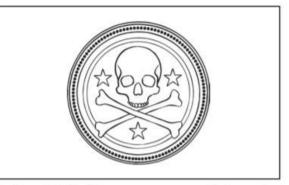
Jack got off the boat and went to look. Bob went to join him.



They saw a pond. Next to the pond was a pile of moist soil. Hidden in the soil was a gold coin.



On top of the soil, was a jar of poison.



Jack and Bob did not want to spoil the coin with the poison. So they got a stick with a point and they used it to get the coin. Then they wrapped it in foil and took it home.

Dear Conroy,

I am full of joy! I have just been employed on Blackbeard's ship. No, not a toy ship... a real ship!

I am now a loyal sailor of the seven seas. I will eat oysters and shout "land ahoy!" from the top of the mast. I will not annoy Blackbeard or he will throw me off the boat!

I will enjoy my job on the boat but I think that I will miss you lots. It will be a joy to see you as I visit land.

Best wishes,

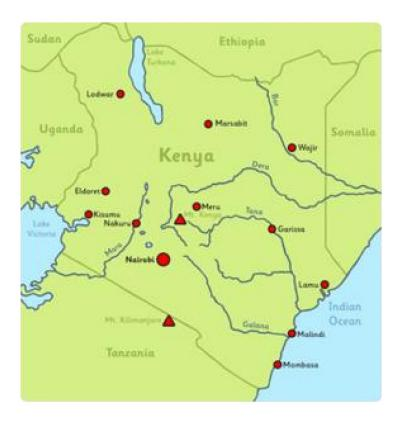
Joy Savoy x



Conroy MacCoy, 14 Royal Road, Aberfoyle, Stirling, FK8 20Y

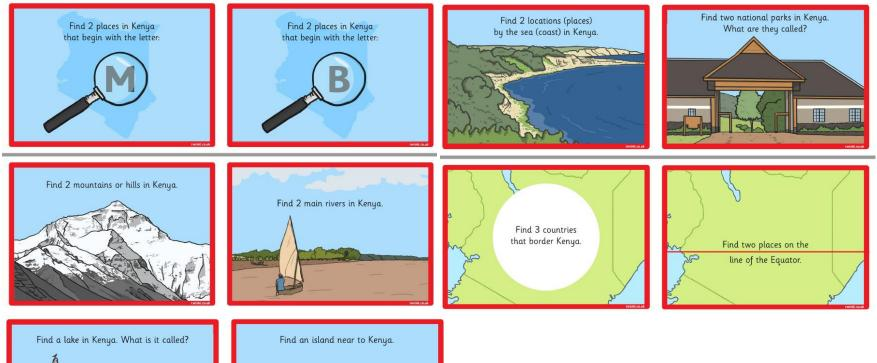







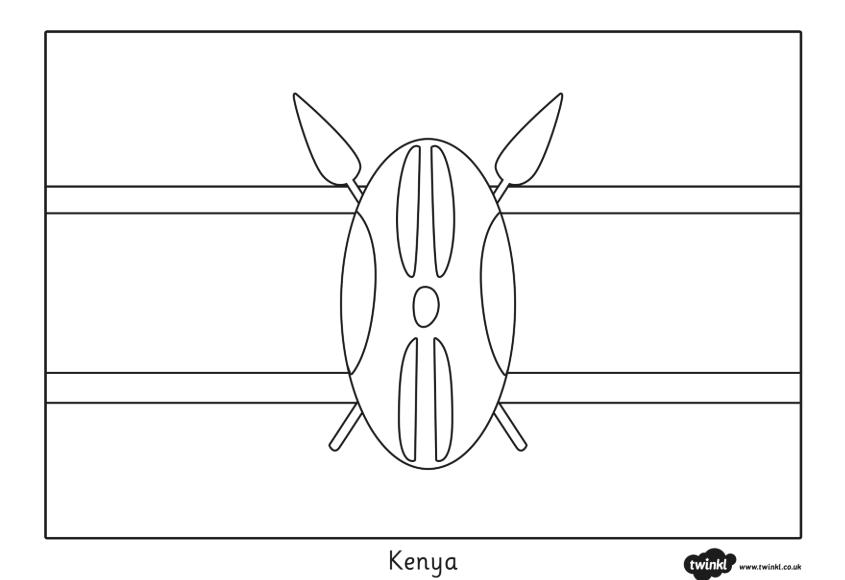
Overview: Maths : direction English : Pippety Skycap

Phonics : oi/oy + handwriting Topic : Kenya



Saco Prop





Overview: Maths : direction

English : Pippety Skycap Phonics : oi/oy + handwriting Topic : Kenya

